広島大学学術情報リポジトリ Hiroshima University Institutional Repository

Title	Ammonia storage materials for nitrogen recycling hydrogen and energy carriers
Author(s)	Kojima, Yoshitsugu; Yamaguchi, Masakuni
Citation	International Journal of Hydrogen Energy , 45 (16) : 10233 - 10246
Issue Date	2020-03-20
DOI	10.1016/j.ijhydene.2020.01.145
Self DOI	
URL	https://ir.lib.hiroshima-u.ac.jp/00050470
Right	© 2020. This manuscript version is made available under the CC-BY-NC-ND 4.0 license http://creativecommons.org/licenses/by-nc-nd/4.0/ This is not the published version. Please cite only the published version. この論文は出版社版ではありません。引用の際には出版社版をご確認、ご利用ください。
Relation	



Ammonia Storage Materials for Nitrogen Recycling Hydrogen and **Energy Carriers**

Yoshitsugu Kojima a, b, *, Masakuni Yamaguchi b

^a Natural Science Center for Basic Research and Development, Hiroshima University, 1-

3-1, Kagamiyama, Higashi-Hiroshima, Hiroshima 739-8530, Japan

^b Graduate School of Advanced Sciences of Matter, Hiroshima University, 1-3-1,

Kagamiyama, Higashi-Hiroshima, Hiroshima 739-8530, Japan

Abstract

Ammonia (NH₃) has large gravimetric and volumetric H₂ densities and has advantages as hydrogen and energy carriers. Unfortunately, NH₃ is a deleterious substance. NH₃ storage technology is essentially necessary to suppress leaked NH₃ in the atmosphere. Many kinds of NH₃ storage materials, which are metal halides, borohydrides, ammonia borane, proton-based materials, porous materials and water have been studied. In those materials, water easily collects leaked NH₃ because of the large diffusion coefficient of NH₃. H⁺ in proton-based materials can react with lone electron pair of NH₃ to form NH₄⁺ and has low NH₃ vapor pressure in the atmosphere. Insoluble proton-based materials also can remove nitrogen (NH₃-N) from NH₃ water. Therefore the NH₃ removal system combined water and insoluble proton-based materials will be candidate for the leaked NH₃ concentration lowering in the atmosphere by suppression of water pollution.

Keywords: ammonia storage materials; proton-based materials; water; ammonia removal system.

* Corresponding author. Tel.: +81 82 424 3904; fax: +81 82 424 5744.

E-mail address: kojimay@hiroshima-u.ac.jp (Y. Kojima).

1

1. Introduction

Hydrogen is produced from renewable energy by electrolysis of water and thermochemical water splitting. Unfortunately, hydrogen is a gas at room temperature, hydrogen storage materials (hydrogen carriers) are key to realize uniform renewable energy for global leveling. Ammonia (NH₃) is easily liquefied by compression at 1 MPa and 298 K, and has a high gravimetric H₂ density of 17.8 wt% and highest volumetric hydrogen density which is above 1.5 times of liquid H₂[1]. NH₃ is also burnable substance. The theoretical hydrogen conversion efficiency of NH₃ is 89.3% [1], which is close value to that of conventional LaNi₅ alloy (88.8%).

According to IEA report, the cost of importing NH₃ from electrolytic hydrogen produced in Australia into Japan 2030 as a hydrogen carrier is low compared with liquid hydrogen and organic hydrides (methyl cyclohexane, toluene) [2]. If NH₃ could be used by the end user without the need for reconversion, the cost would be even lower.

Thus, NH₃ has advantages as nitrogen recycling hydrogen and energy carriers for renewable energy [1, 2]. Unfortunately, NH₃ is a deleterious substance. NH₃ storage materials will have a key role to suppress the leaked NH₃ in the atmosphere. Figure 1 shows structure models of NH₃ storage materials. These materials such as metal halides, porous materials and proton-based materials have been studied for energy storage [3], refrigeration [3], heat-pumping [3], NO_x reduction [4] and hydrogen purification [5].

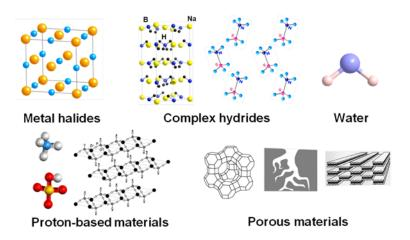


Figure 1. Structure models of NH₃ storage materials.

In this study, safety of NH₃ is considered. Then, we focused on NH₃ storage materials as a NH₃ remover. We will overview experimental and theoretical results on NH₃ storage properties of metal halides, complex hydrides (borohydrides, ammonia borane), proton-based materials, porous materials and water to suppress leaked NH₃ in the atmosphere. We will also propose new concept of NH₃ removal system to decrease leaked NH₃

concentration.

2. Safety of NH₃

Safety of NH₃ will be classified into flammability and health hazard. The regulations for flammability and health hazard are defined in each region. Major standard regulations in each region are Japanese GHS (The Globally Harmonized System of Classification and Labelling of Chemicals), NFPA (National Fire Protection Association) 704 in USA, CLP (Classification, Labelling and Packaging of substances and mixtures) in Europe. We evaluated correlation between flammability and the properties of the hydrogen carriers. NFPA 704 defines "Fire Diamond" used by emergency personnel to quickly and easily identify the risks posed by hazardous materials.

NFPA flammability of NH₃ is low value of 1 because of high flash point (405 K) [6]. The flammability increases with decreasing of the flash point. Hydrogen and organic hydrides have high values of 3-4 because of lower flash points (flash point of H₂: 20 K, flash point of methylcyclohexane: 267 K, flash point of toluene: 277 K) [6, 7]. The CLP and Japanese GHS flammabilities also have similar trend except the value of NH₃ in Japanese GHS. This is due to the fact that the classification of flammability obtained by Japanese GHS is defined by explosive limit in air.

Human nose can detect NH₃ at 5-20 ppm [8, 9]. American Conference of Governmental Industrial Hygienists (ACGIH) threshold limit value (TLV) for an 8 hour time weighted average (TWA) exposure is 25 ppm (18 mg/m³)[8]. NFPA health hazard increases with the solubility in water and the value of NH₃ has high value of 3. The solubility of hydrogen in water is small. Thus, the health hazard of hydrogen gas obtained by NFPA 704 has low value of 0. Unfortunately, H₂ gas cannot be used for large amount of hydrogen transportation.

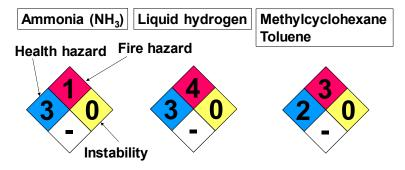


Figure 2. Fire diamonds of NH₃, liquid hydrogen and organic hydrides (methylcyclohexane, toluene) as hydrogen carriers

Fire diamonds of hydrogen carriers such as NH₃, liquid hydrogen and organic hydrides are shown in Figure 2. NFPA health hazard of liquid H₂ has high value 3 because of suffocation death due to lack of oxygen and frostbite [10], which is the same as NH₃. The NFPA health hazard of organic hydride (methyl cyclohexane and toluene) is 2. The CLP health hazards of NH₃ and organic hydrides are high and similar to those in Japanese GHS.

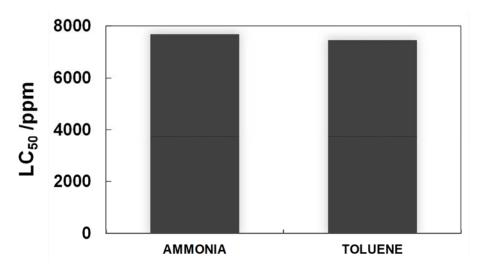


Figure 3. LC₅₀ (50% lethal concentration, 4 h rat inhalation) of ammonia and toluene.

Figure 3 shows LC₅₀ (50% lethal concentration, 4 h rat inhalation) of NH₃ and toluene which is a byproduct of organic hydride [6]. The LC₅₀ of NH₃ and toluene are 7679 ppm and 7460 ppm, respectively [6]. Thus, it is assumed that the health hazards of these 3 kinds of hydrogen carriers have same level.

3. NH₃ storage materials as a remover

NH₃ accident occurred in Japan 2014 is only in the plant facilities. The ratio of NH₃ accidents divided by the high pressure gas accidents is about 10%. All accidents with NH₃ are caused by leaks from valve, pipe and flange in the plant facilities [11]. The maximum NH₃ vapor concentration is 2 ppm (vapor pressure: 0.2 Pa at atmospheric pressure) based on an offensive odor control law at industrial area in Japan [12]. This indicates that the required properties of NH₃ storage materials as a remover are low equilibrium NH₃ pressure (plateau pressure) of 0.2 Pa and large NH₃ storage capacity.

NH₃ storage materials store NH₃ in the form of ammine [13], ammonium ion (NH₄⁺) [14] and NH₃ molecule [15]. Metal halides and complex hydrides form metal ammine complex salts. Proton-based materials store NH₃ in the form of ammonium ion by the

coordinate bond between H⁺ and lone pair of electron in NH₃. Porous materials adsorb NH₃ and water absorbs NH₃ in the form of molecules.

3.1 Metal Halides

Metal halides composed of metals and halogen are considered as the attractive NH₃ storage materials because they form metal ammine complex salts. NH₃ is coordinated to the metal and is called as a ligand [13]. NH₃ absorption of metal halides are expressed by the following equation [13, 16-34]

$$MX_{\rm m} + nNH_3 \rightarrow M(NH_3)_n X_m$$
 (1)

M: Li, Na (*m*=1), Mg, Ca, Mn, Co, Ni, Cu, Zn, Sr, Ba, Ag (*m*=2), Co (*m*=3), Pt (*m*=4) etc., *X*: Cl, Br, I, *n*: 1, 2, 4, 6, 8, where *n* is coordination number.

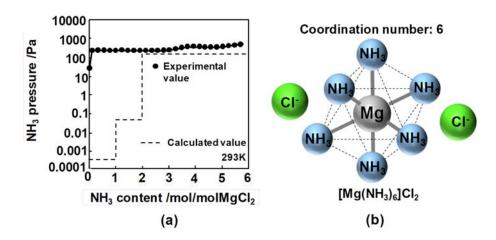


Figure 4. Pressure-composition (P-C) isotherms for MgCl₂-NH₃ system and the structure model of the hexa-ammine complex salt Mg(NH₃)₆Cl₂ [13, 18].

NH₃ absorption properties of MgCl₂ have been studied due to its high NH₃ storage capacity of 52 wt%. Figure 4 (a) shows experimental and calculated pressure-composition (P-C) isotherms for MgCl₂-NH₃ system and the structure model of the hexa-ammine complex salt [13, 18]. The hexa-ammine complex salt is directly formed at 293 K by reaction MgCl₂ and NH₃ without formation of mono- and di-ammine complex salts [Mg(NH₃)Cl₂, Mg(NH₃)₂Cl₂]. This suggests the presence of large activation barrier to form ammine complex salts with low coordination number [18].

Table 1 shows theoretical gravimetric NH₃ density, plateau pressure in metal halide-NH₃ systems (metal halide ammine complex salts). The gravimetric NH₃ densities are 7-62 wt%. The calculated plateau pressure of metal ammine complex salts such as Mg(NH₃)Cl₂, Mg(NH₃)₂Cl₂, Mn(NH₃)Cl₂, Mn(NH₃)Br₂ with the coordination number 1-2 is below 0.2 Pa, which satisfies the regulation value of the offensive odor control law

Table 1. Theoretical gravimetric NH₃ density, plateau pressure, standard enthalpy change and standard entropy change in metal halide-NH₃ systems (metal halide ammine complex salts).

Metal halides	Metal ammine complex	Theoretical gravimetric NH ₃ density /wt%	Plateau pressure /Pa(293-298K)	Standard enthalpy change ΔH^0 /kJ/molNH $_3$	Standard entropy change \$\Delta S^0 / J/KmoINH_3\$
LiCI	Li(NH ₃) ₄ CI	61.6	178000 (293K) [17,19]	-34 [17]	-119 [17]
NaCl	-	-	>800000 (293K) [17,19]	-	-
LiF	-	*	>800000 (293K) [17,19]	-	-
LiBr	-	-	<1000 (293K) [17,19]	-	-
Nal	Na(NH₃)₅I	36.2	55000 (293K) [17,19]	-	-
MgCl ₂	Mg(NH ₃)Cl ₂ Mg(NH ₃) ₂ Cl ₂ Mg(NH ₃) ₆ Cl ₂ Mg(NH ₃) ₆ Cl ₂ Mg(NH ₃)Cl ₂	15.2 26.3 51.8 51.8 15.2	0.000645' (298K) [16] 0.0804' '(298K) [16] 197' '(298K) [16] 500 (293K) [18] 0.0706' (293K) [18]	-87.0 [16,22] -74.9 [16,22] -55.6 [16,22] -58 [18] -64 [18]	-135 [16,22] -135 [16,22] -135 [16,22] -150 [18] -97 [18]
CaCl ₂	Ca(NH ₃) Cl ₂ Ca(NH ₃) ₂ Cl ₂ Ca(NH ₃) ₄ Cl ₂ Ca(NH ₃) ₈ Cl ₂ Ca(NH ₃) ₈ Cl ₂	13.3 23.5 38.0 55.1 55.1	1.36' (298K) [16] 21.2' (298K) [16] 40300' (298K) [16] 69900' (298K) [16] 22000 (293K) [17,19]	-69.0 [16] -63.2 [16] -42.3 [16] -41.0 [16]	-138 [16] -142 [16] -134 [16] -135 [16] -
CaBr ₂	Ca(NH ₃) ₈ Br ₂	40.5	7000 (293K) [17,19]	-	-
MnCl ₂	Mn(NH ₃)Cl ₂ Mn(NH ₃) ₂ Cl ₂ Mn(NH ₃) ₆ Cl ₂	11.9 21.3 44.8	0.0201' (298K) [26] 3.82' (298K) [26] 2700 (293K) [17,19], 31000' (298K) [26]	-84.1 [26] -71.1 [26] -47.3 [26]	-154 [26] -154 [26] -149 [26]
MnBr ₂	Mn(NH ₃)Br ₂ Mn(NH ₃) ₂ Br ₂ Mn(NH ₃) ₆ Br ₂	7.35 13.7 32.2	0.0236* (298K) [26] 0.277* (298K) [26] 3370* (298K) [26]	-83.7 [26] -77.0 [26] -53.1 [26]	-150 [26] -152 [26] -154 [26]
NiCl ₂	Ni(NH ₃) ₆ Cl ₂	44.1	60 (293K) [17,19]	-	-
Nil ₂	Ni(NH ₃) ₆ l ₂	24.6	40 (293K) [17,19]	-	-
SrCl ₂	Sr(NH ₃) ₂ Cl ₂ Sr(NH ₃) ₈ Cl ₂	17.7 46.2	5800° (298K) [27] 50800° (298K) [27], 49300° (298K) [16]	-58.9 [27] -43.4 [27], -41.4 [16]	-174 [27] -140 [27], -133 [16]
BaCl ₂	Ba(NH ₃) ₈ Cl ₂	39.6	127000 (293K) [17,19], 187000° (298K) [6]	-37.7 [16]	-132 [16]

^{*} Calculated value at 298K from ΔH^0 and ΔS^0

at industrial area in Japan.

The plot of the logarithm of the plateau pressure against the reciprocal of the absolute temperature is commonly called a van't Hoff plot. The standard enthalpy change (ΔH^0) and the standard entropy change (ΔS^0) of NH₃ absorption reaction were estimated by the following van't Hoff equation (2) [17].

$$\ln\frac{P}{P_0} = \frac{\Delta H^0}{RT} - \frac{\Delta S^0}{R} \tag{2}$$

where p is the plateau pressure of metal ammine complex salt (Pa), P₀ is the standard

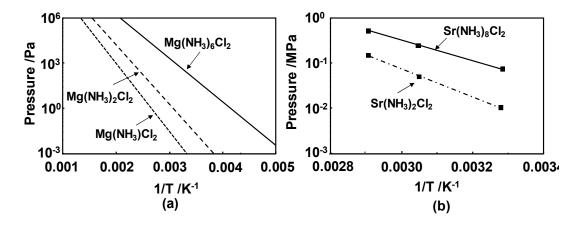


Figure 5. van't Hoff plots of mono-, di-, hexa-ammine phases of MgCl₂, and di-, octa-ammine phases of SrCl₂ [22, 27].

pressure $(1 \times 10^5 \,\text{Pa})$, R is the gas constant $(8.314 \,\text{J/Kmol})$, T is the temperature (K).

Van't Hoff plots of MgCl₂-NH₃ system are shown in Figure 5 (a) [22]. The standard enthalpy change (standard heat of formation) ΔH^0 and the standard entropy change ΔS^0 of the MgCl₂ ammine complex salts calculated by Figure 5(a) were -87.0 (NH₃:1-0), -74.9 (NH₃:2-1), -55.6 kJ/molNH₃ (NH₃:6-2), -135 (NH₃:1-0), -134 (NH₃:2-1), -135 J/KmolNH₃ (NH₃:6-2), respectively. The absolute values of ΔS^0 are smaller than the reported values [230.9 (NH₃:1-0), 230.3 (NH₃:2-1), 230.6 J/KmolNH₃ (NH₃:6-2)] and the difference is 96 J/KmolNH₃ [16, 22].

The van't Hoff plots of SrCl₂-NH₃ system are shown in Figure 5 (b) [27]. The standard enthalpy change ΔH^0 and the standard entropy change ΔS^0 of the SrCl₂ ammine complex salts calculated by Figure 5(b) were -58.9 (NH₃:2-1), -43.4 kJ/molNH₃ (NH₃:8-2), -174 (NH₃:2-1), -140 (NH₃:8-2) J/KmolNH₃, respectively. The absolute values of ΔS^0 are also smaller than the reported value (270.1, 235.6 J/KmolNH₃) and the difference is 96 J/KmolNH₃ [27]. Equation (2) shows that

$$\ln \frac{P}{10^5} = \frac{\Delta H^0}{RT} - \frac{\Delta S^0}{R} \tag{3}$$

$$\ln P = \frac{\Delta H^0}{RT} - \frac{\Delta S^0 + 95.7}{R} \tag{4}$$

When the unit of pressure (P) is analyzed in Pa, it is predicted from equation (4) that ΔS^0 shifts by 95.7 J/KmolNH₃. In this paper, we revised the entropy of magnesium calcium and strontium ammine chlorides according to equation (4).

Table 1 shows standard enthalpy change and revised standard entropy change in metal halide-NH₃ systems. The absolute value of the standard enthalpy change of those metal ammine complex salts decreases with the coordination number. The van't Hoff plot such as Mg(NH₃)Cl₂, Mg(NH₃)₂Cl₂, Mn(NH₃)Cl₂ and Mn(NH₃)Br₂ with the coordination number 1-2 indicates that the standard enthalpy changes ΔH^0 are -64 to -87 kJ/molNH₃. (Table 1). The revised standard entropy changes of these metal ammine complex salts are in the range of -97 to -154 J/KmolNH₃.

The crystal structure and dynamics of Mg(ND₃)₆Cl₂ have been investigated by powder neutron diffraction and molecular dynamics [35]. The powder diffraction data can be well described by 4 partly occupied deuterium sites in a square arrangement around the N atoms, which is seemingly inconsistent with the 3-fold symmetry of the ND₃ molecule. Molecular dynamics show highly correlated rotational and translational motion of the ND₃ molecules [35]. It is reported from density functional theory (DFT) that the rotation of NH₃ in the hexa-ammine complex salt requires an activation energy of 0.09 eV in the low temperature phase of Mg(NH₃)₆Cl₂ and 0.002–0.12 eV in the high temperature phases, effectively [36]. NH₃ absorption and desorption behaviors were studied for CaCl₂-CaBr₂ halide mixtures with various molar ratios. The samples absorbed two molecules of NH₃ coordination [37]. The mixing effect of alkaline earth metal halides on NH₃ absorption-desorption behavior was studied. CaCl₂-CaBr₂ showed a pronounced NH₃ storage capacity (21.8 wt%) under the pressure-swing conditions of 60 and 10 kPa at 298 K, which was 12.6 times as high as that of the Na form of the Y-zeolite [38]. It is well known that CuSO₄ absorbs NH₃ to form ammine complex salt in NH₃ water. CuSO₄ also react with anhydrous NH₃ gas to form Cu(NH₃)_nSO₄ (n:1-5)(NH₃: 10-35 wt%)[39]. CuSO₄ absorbs NH₃ vapor concentration of 0.4 ppm or less [40]. Recently, it has been reported that ammonium halides reversibly absorb and desorb NH₃. The plateau pressure was 0.35 MPa [41].

3.1.1 Standard enthalpy difference and electronegativity of metal in metal halideammonia system

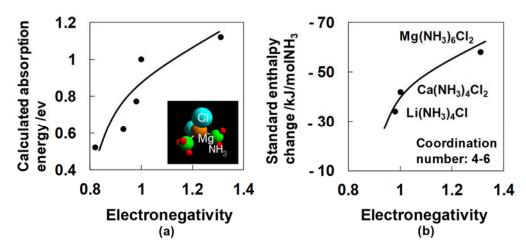


Figure 6(a). Relation between calculated absorption energy and electronegativity of metal in 2LiCl-2NH₃, 2NaCl-2NH₃, 2KCl-2NH₃, MgCl₂-2NH₃, CaCl₂-2NH₃, Figure 6(b). Relation between standard enthalpy change and electronegativity of metal in Li(NH₃)₄Cl₁, Ca(NH₃)₄Cl₂, Mg(NH₃)₆Cl₂.

Pauling electronegativities of different elements have the following values: K(0.82), Na(0.93), Sr(0.95), Li(0.98), Ca(1.00), Mg(1.31), Mn(1.55), Ni(1.91) and F(3.98), Cl(3.16), Br(2.96), I(2.66) [42]. The lower equilibrium pressure would be obtained from the large electronegativity of metal elements in the metal ammine complex salts (Table 1) [17]. Metal cation dependences of metal halide-NH₃ systems (2LiCl-2NH₃, 2NaCl-2NH₃, 2KCl-2NH₃, MgCl₂-2NH₃, CaCl₂-2NH₃) were studied by *ab initio* calculations. Figure 6 (a) shows relation between the calculated absorption energy and electronegativity of the metal element [43]. The absorption energy increases with the electronegativity of metal. NH3 absorbs on metal chlorides (MCl) directing its N atom to M, and absorption energy of NH₃ depends on M atoms. Anion interaction of M-NH₃ (M: Li, Na, K, Mg, Ca) mainly comes from NH₃-anion repulsion [43]. It will be considered that absorption energy between metal halide (MX) and NH₃ increases in the order (MF<MCl<MBr<MI) (M: Li, Na, K, Mg, Ca etc.). Figure 6 (b) shows relation between the standard enthalpy change and electronegativity. The absolute values increase with electronegativity of Li, Ca and Mg. Those values correspond to the calculated absorption energy. M and lone electron pair of NH₃ form coordinate bond. We found that the absolute value of the standard enthalpy change increases as the electronegativity of metal and nitrogen (3.04) becomes closer.

3.2 Complex hydrides

The reaction of borohydrides with anhydrous NH₃ vapor to form metal ammine complex salts as shown in the following equation [17, 19, 44-50]

$$M(BH_4)_m + nNH_3 \rightarrow M(NH_3)_n(BH_4)_m \tag{5}$$

where, M: Li, Na, Mg, Ca, n=1-6, m=3(A1), m=2(Mg, Ca), m=1(Li, Na)

Figure 7 shows experimental pressure-composition (P-C) isotherms for NaBH₄-NH₃ system [48]. NH₃ absorption and desorption reactions of sodium borohydride is reversible at room temperature [48, 49]. There is no hysteresis behavior. The reaction is explained by the equation.

$$NaBH_4+2NH_3 \leftrightarrow Na(NH_3)_2BH_4$$
 (6)

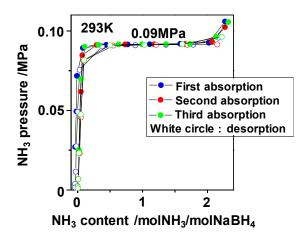


Figure 7. Pressure-composition (P-C) isotherms for NaBH₄-NH₃ system [36].

NaBH₄ can reversibly store 47 wt% of NH₃ under NH₃ plateau pressure of 90000-96000 Pa at 293 K [17, 19, 48, 49]. KBH₄ shows no NH₃ absorption under 0.8 MPa NH₃ pressure (Table 2). The plateau pressures of Mg(BH₄)₂ and Ca(BH₄)₂ absorbed NH₃ are 57-2000 and 37-6500 Pa, respectively. These pressures depend on the coordination numbers.

Table 2. Theoretical gravimetric NH₃ density, plateau pressure, standard enthalpy and entropy changes in borohydride-NH₃ systems (metal borohydride ammine complex salts), ammonia borane-NH₃ system and NH₃ gas.

Borohydrides, ammonia borane and ammonia	Metal ammine complexes and ammonia borane absorbed NH ₃ /g/cm ³	Theoretical gravimetric NH ₃ density /wt%	Plateau pressure /Pa(293-298K)	Standard enthalpy change $\triangle H^0$ /kJ/molNH ₃	Standard entropy change △S⁰ /J/KmolNH₃
NaBH₄	Na(NH ₃)₂BH ₄	47.4	90000 (293K) [17,48] 93000 (293K) [49] 96000 (293K) [19]	-29 [17]	-98 [17]
LiBH₄	Li(NH ₃)BH ₄ Li(NH ₃) ₂ BH ₄ Li(NH ₃) ₃ BH ₄	43.9 61.0 70.1	2000 (293K) [19] 6000 (293K) [19] 12000 (293K) [19]	-44.8 [44] -45.2 [44] -	-
KBH₄	-	-	>800000 (293K) [17,19]	-	-
Mg(BH ₄) ₂	Mg(NH ₃)(BH ₄) ₂ Mg(NH ₃) ₂ (BH ₄) ₂ Mg(NH ₃) ₅ (BH ₄) ₂	24.0 38.7 61.2	57 (293K) [17,19] 96 (293K) [17,19] 2000 (293K) [17,19]	- - -	- - -
Ca(BH ₄) ₂	Ca(NH ₃)(BH ₄) ₂ Ca(NH ₃) ₂ (BH ₄) ₂ Ca(NH ₃) ₅ (BH ₄) ₂	19.6 32.8 55.0	37 (293K) [17,19] 300 (293K) [17,19] 6500 (293K) [17,19]	-52.7 [46] -48.0 [46] -34.9 [46]	-
Al(BH ₄) ₃	Al(NH ₃) ₆ (BH ₄) ₃	58.8	-	- [50]	-
NH ₃ BH ₃	NH ₃ BH ₃ -0.7NH ₃	27.9	100000 (296K) [51]	-	-
NH₃ gas	liquid NH ₃	100	850000 (293K) [52] 1000000(298K) [52]	-23 [17]	-97 [17]

The gravimetric NH₃ densities of borohydride-NH₃, ammonia borane-NH₃ systems are 20-70 wt%, as shown in Table 2. The plateau pressure also decreases with decreasing of the coordination number. The lower the plateau pressure is, the higher the absolute value of the standard enthalpy change is. Aluminum borohydride reacts with NH₃ to form Al(BH₄)₃6NH₃ and also exhibits ammonia storage capacity of 59 wt% [50].

The NH₃ plateau pressure of metal borohydride ammine complex salts is above 30 Pa which doesn't satisfy the regulation value of the odor control law at industrial area in Japan.

The standard enthalpy change (standard heat of formation) ΔH^0 and the standard entropy change ΔS^0 of NaBH₄ were -29 kJ/molNH₃ and -98 J/KmolNH₃, respectively. The ΔH^0 and the ΔS^0 of NH₃ were -23 kJ/molNH₃ and -97 J/KmolNH₃, respectively [17]. Those absolute values of the ΔH^0 for NaBH₄ are large compared with NH₃. The absolute value of ΔS^0 is similar to the standard entropy change of NH₃ and is smaller than entropy of NH₃ gas (193 J/KmolNH₃) [17]. This indicates that the entropy of NaBH₄ absorbed NH₃ is similar to the value of liquid NH₃.

Figure 8(a) shows pressure-composition isotherm for NaBH₄-NH₃ system with NH₃ content from 0 to above 9 molNH₃/molNaBH₄. The NH₃ vapor pressure increases above the NH₃ content of 2. This corresponds to the solubility of NaBH₄ in NH₃ (solubility of

NaBH₄ in NH₃: 104 g/100gNH₃, NH₃ content: 2.1 molNH₃/molNaBH₄) [53]. It has been reported that liquefaction of NH₃ in NaBH₄ between the NH₃ content of 0 to 9 molNH₃/mol NaBH₄ is clarified by NMR and FT-IR [49].

Figure 8(b) shows Pressure-composition (P-C) isotherms for NH₃BH₃-NH₃ system [51]. Ammonia borane also absorbs 27 wt % of NH₃ under NH₃ pressure of 10⁵ Pa at 296 K. The NH₃ vapor pressure increases drastically above NH₃ content of 0.7 molNH₃/molNH₃BH₃. This value corresponds to the solubility of NH₃ in NH₃BH₃ (solubility of NH₃BH₃ in NH₃: 260 g/100gNH₃, NH₃ content: 0.7 molNH₃/molNH₃BH₃) [54]. This indicates that NH₃BH₃ absorbed NH₃ is liquid above NH₃ content of 0.7 molNH₃/molNH₃BH₃.

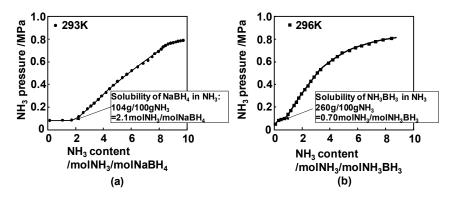


Figure 8. Pressure-composition (P-C) isotherms for NaBH₄-NH₃ and NH₃BH₃-NH₃ systems [17, 19, 48, 49, 51-54]

3.2.1 Standard enthalpy difference and electronegativity of metal in metal borohydride-NH₃ systems

Metal cation dependence of metal borohydride-NH₃ systems (2LiBH₄-2NH₃, 2NaBH₄-2NH₃, 2KBH₄-2NH₃, Mg(BH₄)₂-2NH₃, Ca(BH₄)₂-2NH₃) were studied by *ab initio* calculations [43]. Figure 9(a) shows relation between calculated absorption energy and electronegativity of metal elements.

The absorption energy increases with the electronegativity. NH₃ absorbs on metal borohydrides (MBH₄) directing its N atom to M, and absorption energy of NH₃ depends on M atoms. The absolute value also increases with electronegativity, as shown in Figure 9(b). It is indicated that the absolute value of the standard enthalpy change increases as the electronegativity of metal increases, which is similar to the NH₃ absorption in metal halides.

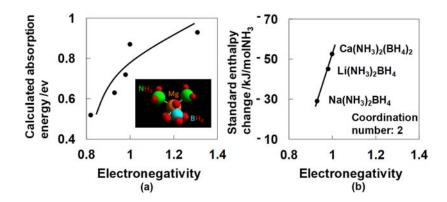


Figure 9(a). Relation between calculated absorption energy and electronegativity of metal in 2LiBH₄-2NH₃, 2NaBH₄-2NH₃, 2KBH₄-2NH₃, Mg(BH₄)₂-2NH₃, Ca(BH₄)₂-2NH₃, Figure 9(b). Relation between standard enthalpy change and electronegativity of metal in Na(NH₃)₂BH₄, Li(NH₃)₂BH₄, Ca(NH₃)₂BH₄.

3.3 Proton-based materials

Proton-based materials including H⁺, react with lone electron pair of NH₃ in the atmosphere and in NH₃ water to form ammonium ion at room temperature [55-59]. Proton-based materials can yield NH₄⁺ by the following equation.

$$MH_n+nNH_3 \rightarrow M(NH_4)_n$$
 (7)
 $M: NH_4SO_4, Zr(PO_4)_2(H_2O)$
 $n: 1, (NH_4SO_4)$
 $n: 2, [Zr(PO_4)_2 \cdot (H_2O)]$

Table 3 shows NH₃ densities and standard enthalpy and entropy changes in proton-based materials. The solid proton-based materials such as ammonium sulfate (NH₄HSO₄), acid impregnated charcoal, zirconium bis(mono-hydrogen phosphate) monohydrate [α-Zr(HPO₄)₂·(H₂O)](α-zirconium phosphate) (α-ZrP) absorbed NH₃ have low NH₃ vapor pressure of 0.2 Pa or below [14, 55-57, 59].

The NH₃ absorption reaction is exothermic. The standard enthalpy changes ΔH^0 of the proton-based materials is -109 kJ/molNH₃ [59]. The absolute values of the ΔH^0 are large compared with the metal halides and metal borohydrides.

Table 3. Theoretical gravimetric NH₃ density, equilibrium NH₃ vapor pressure, standard enthalpy and entropy changes in proton-based material-NH₃ system (ammonium ion-based materials).

Proton-based materials	Ammonium ion-based materials	Theoretical gravimetric NH ₃ density /wt%	Equilibrium pressure /Pa(293- 298K)	Standard enthalpy change ΔH^0 /kJ/molNH ₃	Standard entropy change Δ <i>S</i> ⁰ /J/KmolNH ₃
Ammonium hydrogen sulfate NH ₄ HSO ₄	Ammonium sulfate (NH ₄) ₂ SO ₄	12.9	3.51×10 ⁻⁵ *2 (298K) 4×10 ⁻⁸ (4×10 ⁻⁹ - 4×10 ⁻⁷) (298K) [14]	-109 [59]	-191 [59]
Acid impregnated charcoal	-	(3.2) *1	0.01 (298K) [55]	-	-
α-Zirconium bis(mono- hydrogen phosphate) monohydrate α-Zr(HPO ₄) ₂ (H ₂ O)	α-Zirconium bis(ammonium phosphate) monohydrate α-Zr(NH ₄ PO ₄) ₂ (H ₂ O)	10.2(6.64 mmol/g)[56] (10.2) *1[57]	≈0 [56] 0.2 [57] (293K)	-	-

^{*1} Experimental value *2 Calculated value from ΔH^0 and ΔS^0

H⁺ in NH₄HSO₄ reacts with lone electron pair of NH₃ to form coordinate bond. The large standard enthalpy change may be due to the fact that the electronegativity difference between H (2.20) and N (3.04) is small compared with that between metal (Mg, Ca etc.) and N. The absolute value of the standard entropy change for the solid NH₄HSO₄ is 191 J/KmolNH₃ and similar to the entropy of NH₃ gas (193 J/KmolNH₃ at 298 K) [17, 59]. The absolute values is large compared with metal halides and metal borohydrides.

3.4 Porous materials

Materials with high surface area and porous structure seem to be very promising for NH₃ storage. Gravimetric NH₃ densities, equilibrium pressure and the standard enthalpy change in porous materials are shown in Table 4. The adsorption isotherm for the activated carbon shows Langmuir type equation. By the Clausius-Clapeyron equation, the standard enthalpy changes on the activated carbon are estimated to be -8 to -17 kJ/molNH₃ [60]. The absolute values are smaller than those of metal halides, complex hydride and proton-based materials. It has been reported that adsorption of NH₃ gas on activated carbon is mainly based on physisorption such as van der Waals force [60].

The standard enthalpy changes on the zeolite 13X are -30 to -49 kJ/molNH₃ [62]. The values are similar to those of Li(NH₃)₄Cl₁, Ca(NH₃)₈Cl₂, Mn(NH₃)₈Cl₂, Sr(NH₃)₈Cl₂,

Ba(NH₃)₈Cl₂, Li(NH₃)₂BH₄, Na(NH₃)₂BH₄ and Ca(NH₃)₂(BH₄)₂. NH₃ can be adsorbed on zeolite by electrostatic attraction [63].

Covalent organic frameworks (COFs) are porous crystalline materials composed of light elements linked by strong covalent bonds. It has been reported that a member of the covalent organic framework family, COF-10, shows the highest uptake capacity (15 mmol/g, 298 K, 0.1 MPa) of any porous material, including microporous 13X zeolite (9 mmol/g), Amberlyst 15 (11 mmol/g) and mesoporous silica, MCM-41 (7.9 mmol/g) [64].

Prussian blue is a historical pigment synthesized for the first time at the beginning of 18th century. Here we demonstrate that the historical pigment exhibits surprising adsorption properties of gaseous NH₃. Prussian blue shows 12.5 mmol/g of NH₃ capacity at 0.1 MPa [65]. The respective capacities of cobalt hexacyanocobaltate (CoHCC) and copper hexacyanoferrate (CuHCF) were raised to 21.9 and 20.2 mmol/g, respectively [65].

Table 4. Gravimetric NH₃ density, equilibrium NH₃ vapor pressure and standard enthalpy change in porous materials and water.

Porous materials and water	Experimental gravimetric NH ₃ density /wt%	Equilibrium pressure /Pa(293- 323K)	Standard enthalpy change ΔH^0 /kJ/molNH ₃
Activated carbons	0.39 (0.15-0.62) 0.1	50 (303K) [60] 10 (298K) [61]	-8 to -17 [60] -
Zeolite(Li-X) Zeolite 13X 3A Y-Zeolite	5.0 5.6 (78.8 ml/g) 3.2 (43.8 ml/g) 10.6 (4.59-9.34 mmol/g)	8 (293K) [6] 50 (303K) [62] 50 (303K) [62] 40000 (323K) [63]	- -30 to -49 [62] - -
Sepiolite	2.4	8.4 (298K) [61]	-
COF-10 Zeolite 13X Amberlyst 15 MCM-41	20.3 (15 mmol/g) 13.3 (9 mmol/g) 15.8 (11 mmol/g) 11.9 (7.9 mmol/g)	100000 (298K) [64] 100000 (298K) [64] 100000 (298K) [64] 100000 (298K) [64]	-
Prussian blue cobalt hexacyanocobaltate (CoHCC) Copper hexacyanoferrate (CuHCF)	17.6 (12.5 mmol/g) 27.2 (21.9 mmol/g) 25.6 (20.2 mmol/g)	100000 (298K) [65] 100000 (298K) [65] 100000 (298K) [65]	-
Water	32	100000 (298K) [66]	-30 [67]

The gravimetric NH₃ densities of those porous materials are 0.1-27 wt%, as shown in Table 4. The equilibrium pressure is 8-10⁵ Pa, which is high compared with the vapor pressure of 0.2 Pa based on the regulation value of the offensive odor control law at industrial area in Japan.

3.5 Water

The gravimetric NH₃ density in NH₃ water is 32 wt% at 0.1 MPa and 298 K as shown in Table 4 [66]. The standard enthalpy change is -30 kJ/molNH₃ [67]. In the NH₃ water,

positive charged H^{δ+} of H₂O and N^{δ-} of NH₃ form hydrogen bond [13]. It is well known that large amount of water is a NH₃ absorbent in the plant facilities [68] to suppress the leaked NH₃ because of the large solubility [66, 67] and the large diffusion coefficient in water (1.5×10⁻⁵ cm²/sec at 293 K) [59]. The large diffusion coefficient will be based on the low viscosity of water 1 mPa·s at 293 K compared with the solid like glass (10¹⁴ Pa·s at 773 K) [69, 70]. Figure 10 (a) shows solubility of NH₃ in water as a function of temperature [66]. The solubility of NH₃ is high and 46 g/100gH₂O (32 wt%) at the NH₃ vapor pressure of 0.1 MPa and 298 K (Table 4). The vapor pressure decreases with temperature [66]. Vapor concentration (ppm) is obtained by 10 times of vapor pressure (Pa). NH₃ vapor concentration and NH₃ concentration in the water solution have similar high values at 298 K as shown in Figure 10 (b) [68]. This indicates that NH₃ vapor concentration corresponds to NH₃ concentration in NH₃ water.

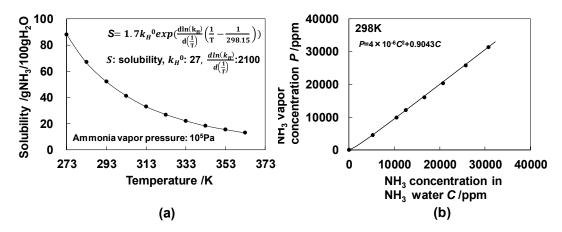


Figure 10. Solubility of NH₃ in water (NH₃ vapor pressure: 10⁵ Pa, NH₃ vapor concentration: 10⁶ ppm) and NH₃ vapor concentration as a function of NH₃ concentration in NH₃ water [66, 67].

4. NH₃ vapor pressure and NH₃ storage densities.

Figure 11 shows experimental and calculated NH₃ vapor pressures of metal ammine complex salts, ammonium ion-based materials, porous materials adsorbed NH₃, NH₃ water and NH₃. The NH₃ vapor pressure is in the range of 10^{-8} Pa to 10^{5} Pa and is classified into three categories: (1) NH₃ vapor pressure ≤ 0.2 Pa, (2) 0.2Pa < NH₃ vapor pressure ≤ 1000 Pa, (3) 1000 Pa <NH₃ vapor pressure <200000 Pa. $Zr(NH_4PO_4)_2 \cdot (H_2O)$, (NH₄) $_2SO_4$, NH₃ adsorbed impregnated charcoal, Mg(NH₃)Cl₂, Mg(NH₃) $_2Cl_2$, Mn(NH₃)Cl₂ and Mn(NH₃)Br₂ have low NH₃ vapor pressure of 0.2 Pa or below.

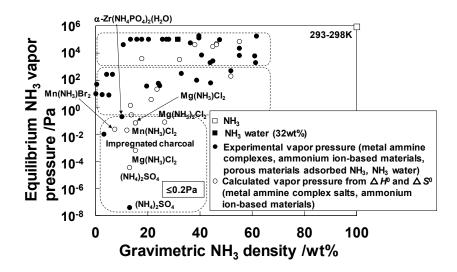


Figure 11. Equilibrium NH₃ vapor pressure and gravimetric NH₃ densities of metal ammine complex salts, ammonium ion-based materials, porous materials adsorbed NH₃ and NH₃ water.

The densities of (NH₄)₂SO₄, Mg(NH₃)₆Cl₂, Mg(NH₃)₂Cl₂, Ca (NH₃)₈Cl₂, Mn (NH₃)₆Cl₂, Sr(NH₃)₈Cl₂, Ni(NH₃)₂Cl₂, Ni(NH₃)₂Br₂, Mn(NH₃)₂Cl₂, Mn(NH₃)₂Br₂, Mn(NH₃)₆Br₂, α -Zr(NH₄PO₄)₂·(H₂O) and NH₃ water (32 wt%) are 1.77 [59], 1.25 [24], 1.70 [19], 1.19 [24], 1.41 [24], 1.30 [25], 2.31 [21], 3.17 [21], 2.06 [26], 2.84 [26], 1.80 [26], 2.39 [71] and 0.89 [59, 72] g/cm³, respectively. These materials are classified as a solid or as a liquid. The volumetric NH₃ densities of solid materials are assumed that those packing ratio is 50 % [1].

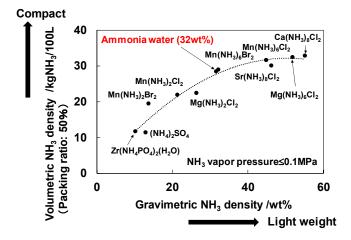


Figure 12. Gravimetric and volumetric NH₃ densities of NH₃ storage materials such as metal ammine complex salts, (NH₄)₂SO₄, α-Zr(NH₄PO₄)₂·(H₂O) and NH₃ water.

Figure 12 shows volumetric and gravimetric NH₃ densities of metal ammine complex salts, (NH₄)₂SO₄, α-Zr(NH₄PO₄)₂·(H₂O) and NH₃ water. Volumetric NH₃ densities increase with gravimetric NH₃ densities, approaching constant value of 33 kgNH₃/100L. The volumetric NH₃ densities of NH₃ water at the gravimetric NH₃ density of 32 wt% is calculated to be 28 kg NH₃/100L. NH₃ water has high gravimetric and volumetric NH₃ densities, although the NH₃ vapor pressure is 0.1 MPa.

The theoretically calculated densities of metal ammine complex salts, $(NH_4)_2SO_4$, α -Zr $(NH_4PO_4)_2\cdot(H_2O)$ and NH₃ water d_c can be calculated by the following addition relationship [1].

$$d_c = \sum_{i=1}^n \frac{x_i M_i}{V} \tag{8}$$

$$V = \sum_{i=1}^{n} \frac{x_i M_i}{d_i} \tag{9}$$

Here, suffix *i* indicates certain kinds of atoms. *x*, *M*, *d* and *V* are molecular ratio, molecular weight, density and volume composed of the NH₃ storage materials before absorption, respectively. The densities of NH₄HSO₄, MgCl₂, CaCl₂, MnCl₂, SrCl₂, NiCl₂, NiBr₂, MnBr₂, α-Zr(HPO₄)₂·(H₂O), H₂O and NaBH₄ are 1.78, 2.33, 2.15, 2.98 3.05, 3.51, 5.10, 4.39, 2.77, 0.997 and 1.07 g/cm³respectively [59, 73]. The molecular weights of NH₄HSO₄, MgCl₂, CaCl₂, MnCl₂, SrCl₂, NiCl₂, NiBr₂, MnBr₂, α-Zr(HPO₄)₂·(H₂O), H₂O and NaBH₄ are 115, 95.2, 111, 126, 159, 130, 219, 215, 301, 18.0 and 37.8, respectively. The density and molecular weight of liquid NH₃ at 298 K and 1 MPa are 0.603 g/cm³ and 17.0, respectively. The densities of (NH₄)₂SO₄, Mg(NH₃)₆Cl₂, Mg(NH₃)₂Cl₂, Ca(NH₃)₈Cl₂, Mn(NH₃)₆Cl₂, Sr(NH₃)₈Cl₂, Ni(NH₃)₂Cl₂, Ni(NH₃)₂Br₂, Mn(NH₃)₆Cl₂, Mn(NH₃)₆Cl₂, Mn(NH₃)₆Br₂, α-Zr(NH₄PO₄)₂·(H₂O), NH₃ water and NaBH₄-2.7NH₃ system are calculated by equations (8) and (9).

Figure 13 shows relation between experimental density of solid metal ammine complex salts, ammonium ion-based materials ((NH₄)₂SO₄, α-Zr(NH₄PO₄)₂·(H₂O)) and the calculated density by addition relationship. In the same figure, experimental and calculated liquid densities of NH₃ water (5 wt%, 0.98 g/cm³, 10 wt%, 0.96 g/cm³, 25 wt%,

 0.91 g/cm^3 , NH₃: 32 wt%, 0.89 g/cm^3)[72] and NaBH₄-2.7NH₃ system [48] are also shown.

The experimental solid densities of metal ammine complex salts and ammonium ion-based materials are about 1.3 times of the calculated density, although the experimental density of NH₃ water and NaBH₄-2.7NH₃ are similar to the calculated density. This suggests that NH₃ densities in those solid materials are high compared with the liquid NH₃ (0.603 g/cm³ at 298 K). It is presumed that the NH₃ density in the material having low NH₃ vapor pressure has high value.

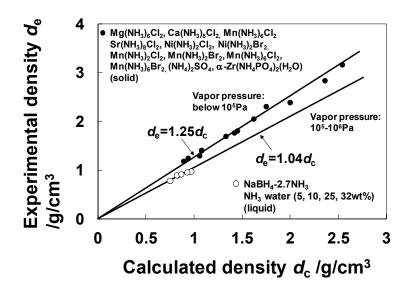


Figure 13. Experimental solid and liquid densities of metal ammine complex salts, α-Zr(NH₄PO₄)₂(H₂O), NaBH₄ absorbed NH₃ and NH₃ water as a function of the calculated densities by addition relationship.

5. NH₃ removal system combined water and insoluble proton-based materials

Water has high NH₃ storage densities of 32 wt% and 28 kg/100L among NH₃ storage materials (Figure 12), although water has high equilibrium NH₃ vapor concentration (Figure 11). Insoluble NH₃ storage materials for the vapor concentration (vapor pressure) lowering in the atmosphere will be required to reduce the negative effects on the environment.

CuSO₄ forms metal ammine complex salt with low NH₃ vapor pressure below 0.2 Pa, which is soluble in water [40]. Metal halides such as MgCl₂ MnCl₂ and MnBr₂ are soluble in water (Solubility at 298 K, MgCl₂: 56.0 g/100gH₂O, MnCl₂: 77.3 g/100gH₂O, MnBr₂:

151 g/100gH₂O) [59] and it prevents the formation of metal ammine complex salts with low NH₃ vapor pressure below 0.2 Pa. Complex hydrides react with water to generate hydrogen [74-76], as well as the NH₃ plateau pressure above 30 Pa.

Proton-based materials including proton H⁺, react with NH₃ vapor of 0.2 Pa or below to form ammonium ion [55-59]. These materials are classified into soluble and insoluble materials in water. NH₄HSO₄ reacts with NH₃ to form (NH₄)₂SO₄ and is soluble in water (solubility at 298 K, (NH₄)₂SO₄: 76.4 g/100gH₂O). The soluble proton-based materials only converts NH₃ into NH₄⁺ and cannot reduce nitrogen concentration in the water solution.

Insoluble proton-based materials absorb NH₃ and the equilibrium pressure is 0.2 Pa or below, as shown in Table 3 and Figure 11. It has been also reported that insoluble α-zirconium phosphate absorbs NH₃ in water and has low nitrogen concentration (NH₃-N) below 1ppm in NH₃ water [77]. Thus, insoluble proton-based materials will be used to remove nitrogen from NH₃ water. α-zirconium phosphate [56, 57, 77], acid-impregnated charcoal [55, 78], proton exchanged zeolite [79] and proton-exchanged montmorillonite [80, 81] will be candidates as insoluble proton-based materials

Figure 14 shows conceptive picture of NH₃ removal system. This system is composed of water and insoluble proton-based materials. Water easily collects leaked NH₃ because the solubility and the diffusion coefficient in water are large. NH₃ molecule can easily diffuse to insoluble proton-based materials, and react with insoluble proton-based

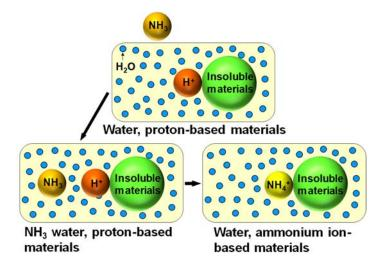


Figure 14. Conceptive picture of NH₃ removal system combined water and insoluble proton-based materials.

materials to form insoluble ammonium ion-based materials. Then nitrogen is removed from water. Therefore the system combined water and insoluble proton-based materials will be candidate to decrease the leaked NH₃ concentration by suppression of water pollution.

6. Conclusion

The gravimetric NH₃ densities such as metal halides, complex hydrides, proton-based materials, porous materials and water were 0.1-70 wt%. The vapor pressure was in the range of 10⁻⁸ to 10⁵ Pa. The absolute value of the standard enthalpy change increased as the electronegativity of metal and nitrogen becomes closer. The absolute value of the standard entropy change was below 200 J/KmolNH₃. Among these materials, water easily collects leaked ammonia because of the large solubility and diffusion coefficient in water. Insoluble proton-based materials were recognized as an attractive NH₃ storage materials because they have a low NH₃ vapor pressure of 0.2 Pa or below, which satisfy the regulation value of the offensive odor control law at industrial area in Japan. It is expected that the NH₃ removal system combined water and insoluble proton-based materials will be candidate to improve the health hazard of NH₃.

Acknowledgments

This work was partially supported by Council for Science, Technology and Innovation (CSTI), Cross-ministerial Strategic Innovation Promotion Program (SIP), "energy carrier" (funding agency: JST). The author is greatly indebted to Professor T. Ichikawa and Associate Professor H Miyaoka of Hiroshima University and Assistant Professor T. Nakagawa of University of the Ryukyus for their help and discussion. And, this work was carried out as a research in Research Center for Nitrogen Recycling Energy Carrier of Hiroshima University.

References

- [1] Kojima Y. Hydrogen storage materials for hydrogen and energy carriers. International Journal of Hydrogen Energy. 2019; 44: 18179-18192.
- [2] Birol F. The Future of Hydrogen, Seizing today's opportunities, Report prepared by the IEA for the G20, 82-83, Japan, June 2019.
- [3] An GL, Wang LW, Gao J, Wang RZ, A review on the solid sorption mechanism and kinetic models of metal halide-ammonia working pairs. Renewable and Sustainable Energy Reviews. 2018; 91: 783-792.
- [4] Cao Z, Osorio NG, Cai X, Feng P, Akhtar F, Carbon-reinforced MgCl₂ composites with high

- structural stability as robust ammonia carriers for selective catalytic reduction system, Journal of Environmental Chemical Engineering. 2020; 8: 103584.
- [5] Miyaoka H, Miyaoka H, Ichikawa T, Ichikawa T, Kojima Y. Highly purified hydrogen production from ammonia for PEM fuel cell. International Journal of Hydrogen Energy. 2018;43:14486-92.
- [6] Workplace safety site, Ministry of Health, Labour and Welfare, Japan ammonia http://anzeninfo.mhlw.go.jp/anzen/gmsds/7664-41-7.html methylcyclohexane http://anzeninfo.mhlw.go.jp/anzen/gmsds/0977.html toluene http://anzeninfo.mhlw.go.jp/anzen/gmsds/108-88-3.html
- [7] HYDROGEN FUNDAMENTALS
 http://www.hysafe.org/download/997/brhs_ch1_fundamentals-version%201_0_1.pdf
- [8] The Fertilizer Institute, Nourish, Replenish Grow, HEALTH EFFECTS of AMMONIA http://www.tfi.org/sites/default/files/documents/HealthAmmoniaFINAL.pdf
- [9] Occupational Safety and Health Administration, Ammonia Refrigeration, https://www.osha.gov/SLTC/ammoniarefrigeration/
- [10] CAMEO Chemicals, HYDROGEN, REFRIGERATED LIQUID (CRYOGENIC LIQUID), CAS Number 1333-74-0, https://cameochemicals.noaa.gov/chemical/3606
- [11] Kojima Y, Ikeda H. 4-5-3 Safety of ammonia as hydrogen and energy carriers. Abstract of Papers, 28th Annual Meeting of the Japan Institute of Energy tournament, August 7, 2019 (Wednesday) to 8 (Thursday) Osaka (Kansai University Senriyama Campus)
- [12] Odor Control Law in Japan, http://www.pref.toyama.jp/sections/1103/reiki int/reiki honbun/i001RG00000429.html
- [13] Shriver and Atkins. Inorganic Chemistry, 5th revised Edition, (Oxford University Press, 2010), Basolo F, Johnson R C. Coordination Chemistry, Second Edition, Science Reviews Limited, 1986.
- [14] Scott W D, Cattell F C R. Vapor pressure of ammonium sulfates. Atmospheric Environment 1979; 13: 307-317.
- [15] Asada T, Ohkubo T, Kawata K, Oikawa K. Ammonia adsorption on bamboo charcoal with acid treatment. Journal of Health Science. 2006; 52: 585-589.
- [16] Liu C Y, Aika K-i. Ammonia absorption on alkaline earth halides as ammonia separation and storage procedure. Bulletin of the Chemical Society of Japan. 2004; 77: 123-131.
- [17] Aoki T, Ichikawa T, Miyaoka H, Kojima Y. Thermodynamics on ammonia absorption of metal halides and borohydrides. Journal of Physical Chemistry C. 2014;118:18412-6.
- [18] Aoki T, Miyaoka H, Inokawa H, Ichikawa T, Kojima Y. Activation on ammonia absorbing reaction for magnesium chloride. Journal of Physical Chemistry C. 2015;119:26296-302.
- [19] Zhang T, Miyaoka H, Miyaoka H, Ichikawa T, Kojima Y. Review on ammonia absorption

- materials: metal hydrides, halides, and borohydrides. ACS Applied Energy Materials. 2018;1:232-42.
- [20] Neveu P, Castaing J. Solid-gas chemical heat pumps: Field of application and performance of the internal heat of reaction recovery process, Heat Recovery Systems and CHP. 1993; 13: 233-251.
- [21] Leineweber A, Jacobs H. Preparation and crystal structures of Ni(NH₃)₂Cl₂ and of two modifications of Ni(NH₃)₂Br₂ and Ni(NH₃)₂I₂. Journal of Solid State Chemistry. 2000; 152: 381-387.
- [22] Elmøe T D, Sørensen R Z, Quaade U, Christensen C H, Nørskov J K, Johannessen T. A highdensity ammonia storage/delivery system based on Mg(NH₃)₆Cl₂ for SCR–DeNO_x in vehicles. Chemical Engineering Science. 2006; 61: 2618-25.
- [23] Klerke A, Christensen CH, Nørskov JK, Vegge T. Ammonia for hydrogen storage: challenges and opportunities. Journal of Materials Chemistry. 2008;18:2304-10.
- [24] Sørensen RZ, Hummelshøj JS, Klerke A, Reves JB, Vegge T, Nørskov JK, et al. Indirect, reversible high-density hydrogen storage in compact metal ammine salts. Journal of the American Chemical Society. 2008;130:8660-8.
- [25] Fulks G, Fisher G B, Rahmoeller K, Wu M-C, D'Herde E, Tan J. A review of solid materials as alternative ammonia sources for lean NO_x reduction with SCR. SAE International. 2009-01-0907.
- [26] Reardon H, Hanlon J M, Grant M, Fullbrook I, Gregory D H. Ammonia uptake and release in the MnX₂ NH₃ (X=Cl, Br) systems and structure of the Mn(NH₃)_nX₂ (n = 6, 2) ammines. Crystals. 2012; 2: 193-212.
- [27] Lysgaard S, Ammitzbøll AL, Johnsen RE, Norby P, Quaade UJ, Vegge T. Resolving the stability and structure of strontium chloride ammines from equilibrium pressures, XRD and DFT. International Journal of Hydrogen Energy. 2012;37:18927-36.
- [28] Jones M O, Royse D M, Edwards P P, David W I F. The structure and desorption properties of the ammines of the group II halides. Chemical Physics. 2013; 427: 38-43.
- [29] Kubota M, Matsuo K, Yamanouchi R, Matsuda H. Absorption and desorption characteristics of NH₃ with metal chlorides for ammonia storage, J. Chem. Eng. Jpn. 2014; 47: 542-8.
- [30] van Hassel BA, Karra JR, Santana J, Saita S, Murray A, Goberman D, et al. Ammonia sorbent development for on-board H2 purification. Separation and Purification Technology. 2015;142:215-26.
- [31] Trudela J, Hosattea S, Ternan M. Solid–gas equilibrium in chemical heat pumps: the NH₃–CoCl₂ system. Applied Thermal Engineering. 1999; 19: 495-511.
- [32] Bojar H-P, Walter F, Baumgartner J, Färber G. Ammineite, CuCl₂(NH₃)₂, a new species containing an ammine complex: mineral data and crystal structure, The Canadian

- Mineralogist. 2010; 48: 1359-71.
- [33] Wu S, Li TX, Wang RZ, Experimental identification and thermodynamic analysis of ammonia sorption equilibrium characteristics on halide salts. Energy. 2018; 161: 955-962.
- [34] Sharma R, Kumar E A, Perfformance evaluation of simple and heat recovery adsorption cooling system using measured NH3 sorption characteristics of halide salts. Applied Thermal Engineering. 2017; 119: 459-471.
- [35] Sørby M H, Løvvik O M, Tsubota M, Ichikawa T, Kojima Y, Hauback B C. Crystal structure and dynamics of Mg(ND3)6Cl2. Phys. Chem. Chem. Phys. 2011; 13: 7644–48.
- [36] Tekin A, Hummelshøj J S, Jacobsen H S, Sveinbjörnsson D, Blanchard D, Nørskova J K, Vegge T. Ammonia dynamics in magnesium ammine from DFT and neutron scattering. Energy & Environmental Science. 2010; 3: 448-56.
- [37] Liu C Y, Aika K-i. Effect of the Cl/Br molar ratio of a CaCl₂–CaBr₂ mixture used as an ammonia storage material. Industrial & Engineering Chemistry Research. 2004; 43: 6994-7000.
- [38] Liu CY, Aika K-i. Ammonia absorption into alkaline earth metal halide mixtures as an ammonia storage material. Industrial & Engineering Chemistry Research. 2004;43:7484-91.
- [39] Nakagawa T, Shiroma M. The crystal structure refinement of Cu(NH3)nSO4 (n=1-5) by synchrotron XRD. Kyushu Synchrotron Light Research Center Prefectural Beamline Usage Report, Assignment number: 1610091PT, BL number:15.
- [40] Yasuoka T, Ichinose M, Saito A, Takano J, Mitsuzawa S. A new technique for measuring average concentration of ammonia in the atmosphere for a long time. Journal of the Chemical Society of Japan, Chemistry and Industrial Chemistry. 1985; No.5: 956-960.
- [41] Pal P, Nakajima K, Jain A, Miyaoka H, Ichikawa T. Ammonium halides as new ammonia absorption materials (a90452), abstract of papers, World Hydrogen Technologies Convention (WHTC 2019), Tokyo International Forum, June 2-June 7, Tokyo (2019).
- [42] Pauling L. The Nature of the Chemical Bond, Third Edition, Cornell University Press (1960), Emsley J, The Elements, Third Edition, Oxford, Clarendon Press, 1998.
- [43] Yamane A, Shimojo F, Ichikawa T, Kojima Y. Cation/anion dependence of metal ammine borohydrides/chlorides studied by ab initio calculations, Computational and Theoretical Chemistry. 2014; 1039 C: 71-74.
- [44] Sullivan E A, Johnson S. The lithium borohydride-ammonia system: pressure-composition-temperature relationships and densities. The Journal of Physical Chemistry. 1959; 63: 233-8.
- [45] Soloveichik G, Her J-H, Stephens PW, Gao Y, Rijssenbeek J, Andrus M, et al. Ammine magnesium borohydride complex as a new material for hydrogen storage: structure and properties of Mg(BH₄)₂·2NH₃. Inorganic Chemistry. 2008;47:4290-8.
- [46] Chu H, Wu G, Xiong Z, Guo J, He T, Chen P. Structure and hydrogen storage properties of

- calcium borohydride diammoniate. Chemistry of Materials. 2010;22:6021-8.
- [47] Guo Y, Xia G, Zhu Y, Gao L, Yu X. Hydrogen release from amminelithium borohydride, LiBH4·NH3. Chemical Communications. 2010;46:2599-601.
- [48] Kojima Y, Aoki T, Miyaoka H, Miyaoka H, Ichikawa T. Ammonia storage using NaBH₄. Abstract of Papers. 35th Annual Meeting of Hydrogen Energy Systems Society of Japan, December 3 (Thursday) to 4 (Friday) 2015, Tokyo (Tower Hall Funabori).
- [49] Nakajima K, Miyaoka H, Kojima K, Ichikawa T, Kojima Y. Operando spectroscopic analyses for the ammonia absorption process of sodium borohydride, Chemical Communications; 2019; 55, 2150-2153.
- [50] Guo Y, Yu X, Sun W, Sun D, Yang W. The hydrogen-enriched Al–B–N system as an advanced solid hydrogen-storage candidate. Angewandte Chemie International Edition. 2011; 50: 1087-1091.
- [51] Kawauchi H, To K, Kojima Y, Ichikawa T. Ammonia storage and release material, ammonia storage and release device, and exhaust gas purification system. JP 2014-43359.
- [52] NIST Chemistry WebBook, SRD 69, Thermophysical Properties of Ammonia https://webbook.nist.gov/cgi/fluid.cgi?ID=C7664417&Action=Page
- [53] Walbridge J. Metal tetrahydroborates, Progress in Inorganic Chemistry; 1970: 11, 99-231.
- [54] Stephens F H, Pons V, Baker R T, Ammonia –borane: the hydrogen source par excellence ?, Dalton Transactions; 2007, 2613-2626.
- [55] Nishino H. Removal of offensive odor by impregnated activated carbon. Environmental Technology Japan. 1990: 19: 643-645.
- [56] Tsuhako M, Nakayama H. Properties of layered phosphate as functional material. Journal of the Society of Inorganic Materials, Japan. 2000; 7: 679-84.
- [57] Kojima Y. Final Report, Emergency ammonia adsorption method, Cross-ministerial Strategic Innovation Promotion Program (SIP), "energy carrier", Japan. 2019, April 2018-March 31, https://www.jst.go.jp/sip/k04.html, Kojima Y, Yamaguchi M, Ichikawa T, Miyaoka H. Proton-based ammonia storage materials for nitrogen recycling hydrogen and energy carriers. Abstract of Papers. 2019 Frontiers in Materials Processing, Application, Research & Technology (2019 FiMPART), Ahmedabad, India, December 15 (Monday) to 18 (Wednesday), 2019.
- [58] Turco M, Ciambelli P, Bagnasco G, La Ginestra A, Galli P, Ferragina C. TPD study of NH3 adsorbed by different phases of zirconium phosphate. Journal of Catalysis. 1989; 117: 355-61
- [59] Haynes W M. Editor-in-Chief: CRC Handbook of Chemistry and Physics, 97th Edition, (CRC Press 2016-2017).
- [60] Miyoshi T, Boki K, Tanada S. Studies on the adsorption removal of ammonia gas 1)

- adsorption of ammonia gas on several kinds of activated carbons. Japan Journal of Industrial Health. 1976; 18: 169-176.
- [61] Sugiura M, Fukumoto K, Inagaki S. Adsorption of odorous vapors by sepiolite. Toyota Central R&D Review. Japan 1993; 28: 43-52.
- [62] Miyoshi T, Boki K, Tanada S. Studies on the adsorption removal of ammonia gas 2) adsorption of ammonia gas on several kinds of zeolites. Japan Journal of Industrial Health. 1977; 19: 87-91.
- [63] Liu C Y, Aika K-i. Ammonia adsorption on ion exchanged Y-zeolites as ammonia storage material. Journal of the Japan Petroleum Institute, 2003; 46: 301-7.
- [64] Doonan C J. Tranchemontagne D J, Glover T G, Hunt J R, Yaghi O M. Exceptional ammonia uptake by a covalent organic framework. Nature Chemistry. 2010; 2: 235-7.
- [65] Takahashi A, Tanaka H, Parajuli D, Nakamura T, Minami K, Sugiyama Y, Hakuta Y, Ohkoshi S, Kawamoto T. Historical pigment exhibiting ammonia gas capture beyond standard adsorbents with adsorption sites of two kinds. Journal of the American Chemical Society. 2016; 138: 6376-79.
- [66] NIST Chemistry WebBook, SRD 69. https://webbook.nist.gov/cgi/cbook.cgi?ID=C7664417&Mask=10
- [67] Chemical Engineering Handbook, Rev. 6 Edition. The Society of Chemical Engineers, Japan, Maruzen (Co., Ltd.) p. 81 1999, http://ebw.eng-book.com/pdfs/879040e33a05a0e5f1cb85580ef77ad1.pdf
- [68] Ministry of Economy, Trade and Industry, About the operation of the functional standards of the General High Pressure Gas Safety Regulations, Ministry of Economy, Trade and Industry, Agency for Natural Resources and Energy, Nuclear Safety and Security Bureau, NISA 69-70, https://www.meti.go.jp/policy/tsutatsutou/tuuti1/TS1-1.pdf
- [69] Einstein A, Investigation on the theory of the brownian movement. Annalen der Physik, 1905; 17: 549-560, http://www.slab.phys.nagoya-u.ac.jp/uwaha/einstein1.pdf
- [70] Napolitano A, Hawkins EG. Viscosity of a standard soda-lime-silica glass, Journal of Research of the National Bureau of Standards-A Physics and Chemistry. 1964; 68A; 439-48.
- [71] Clearfield A, Troup J M. On the mechanism of ion exchange in crystalline zirconium phosphates. VII. The crystal structure of α-zirconium bis(ammonium orthophosphate) monohydrate1; The journal of physical chemistry, 1973; 77: 243-247.
- [72] Specific Gravity of Aqua Ammonia, Inyo Process
 https://inyoprocess.com/images/chem_appl/aqua_ammonia_specific_gravity_chart.pdf
- [73] Ludmila S, Vladimir P. A contribution to the structure of crystalline Zr(HPO4)2 · H2O, Journal of the Less-Common Metals, 1966; 10:130-132.
- [74] Amendola SC, Sharp-Goldman SL, Janjua MS, Spencer NC, Kelly MT, Petillo PJ, et al. A

- safe, portable, hydrogen gas generator using aqueous borohydride solution and Ru catalyst. International Journal of Hydrogen Energy. 2000;25:969-75.
- [75] Kojima Y, Suzuki K, Fukumoto K, Sasaki M, Yamamoto T, Kawai Y, et al. Hydrogen generation using sodium borohydride solution and metal catalyst coated on metal oxide. International Journal of Hydrogen Energy. 2002;27:1029-34.
- [76] Xu Q, Chandra M. A portable hydrogen generation system: Catalytic hydrolysis of ammonia–borane. Journal of Alloys and Compounds. 2007;446-447:729-32.
- [77] Yamaguchi M, Ichikawa T, Miyaoka H, Nakajima K, Zhang T, Miyaoka H, Kojima Y. 4-5-4 Ammonia absorption properties of proton-based solid acid. Abstract of Papers, 28th Annual Meeting of the Japan Institute of Energy tournament, August 7, 2019 (Wednesday) to 8 (Thursday) Osaka (Kansai University Senriyama Campus)
- [78] Kim K H, Shin O S. Adsorption of ammonia on the sulfuric acid treated ACF. Carbon Science. 2001; 2: 109-112.
- [79] Dietrch M, Rauch D, Simon U, Porch A, Moos R. Ammonia storage studies on H-ZSM-5 zeolites by microwave cavity pertubation: correlation of dielectric properties with ammonia storage. Journal of Sensors and Sensor Systems, 2015; 4: 263-269.
- [80] Zeynizadeh B, Rahmani S, Ilkhanizadeh S. Strongly proton exchanged montmorillonite K10 (H+-Mont) as a solid acid catalyst for highly efficient and environmental benign synthesis of biscoumarins via tandem Knoevenagel–Michael reaction. Polyhedron. 2019; 168: 48-56.
- [81] Kojima Y. Miyaoka H, Zhang T. Ammonia detoxification liquid and ammonia detoxification method. JP2019-89035.